# Floor Trim Collection

For use with LVT, wood, ceramic & other modular flooring



GRADUS

# Why Gradus

Quality, performance and service are at the heart of everything we do. Founded in 1966, Gradus has over 50 years of extensive knowledge and is the market leader offering the widest choice of flooring accessories.

Gradus are committed to helping you and your customers every step of the way. Whether it's advice on product selection or simply just the assurance of delivering the right product to the right place at the right time, we can offer you complete piece of mind through our dedicated Sales and Technical Support teams should you ever need us.













Gradus is a member of NBS Plus

# **Contents**

Our "Floor Trim Collection" showcases selected Gradus profiles ideal for use with LVT or other types of modular flooring such as woods, ceramics and carpet tile.

It encompasses a wide range of trims, to not only provide solutions for common everyday occurrences, but also for those unusual installation scenarios that you may encounter from time to time where a specialist type of trim is needed.

To view the full Gradus range, visit our website at **www.gradus.com** for more information. Here you'll find further details on individual profiles and have access to download any supporting literature such as installation instructions and cleaning & maintenance guidelines.

#### **Transition Strips**




**Multi-Purpose Trims** 



**Cover Strips** 



**Skirting & Coving** 



# **Transition Strips** Luxury Trim System...... 08-09 MTS Multi-Trim System - PVC-u & Aluminium ...... 10-11 Clip-Top ...... 12-13 Clip-Top fx ...... 14-15 **Design-Clip** 16 **PPS System** 17 Euro-Clip System ..... 18 Trans-Edge Trims ..... 19 **Edge Trims** 20 **Nap Trims** 21 Square Edge Trims ...... 22-23 **Finishing Trims** 24 **Joint Trims** 25 Threshold Trims ..... 26 Transition T Profiles ..... 27 **Multi-Purpose Trims** Stainless Steel Multi-Purpose Trims..... **Cover Strips** Brass Cover Strips ..... Aluminium Cover Strips ..... 45

# Floor Trims

Floor trims help to reduce the risk of accidents by providing a safe transition between floorcoverings. They can also provide a safe joint where wheeled traffic is expected to ensure that trolleys can move freely between different types and heights of floorcovering.

You'll find a selection of Gradus floor trims in a variety of shapes and sizes to suit an array of floorcoverings ranging from LVT, woods, ceramics and other types of modular flooring.

We understand that selecting the right trim can sometimes be a complex process and it's important to always consider a combination of the safety, performance and aesthetic requirements for your specific application.

### What to consider when selecting a Floor Trim? -

# **01** Safety

- The type of environment?
- Is the area prone to spillages or wet floors?
- If carpet or carpet tile is present, have you considered its compressed thickness?
  - What type of profile is needed i.e. ramp top, twin top, one-piece or two-piece etc?

# **02** Performance

- Volume of pedestrian traffic anticipated?
  - Any likelihood of wheeled traffic?
- Cleaning and maintenance regimes expected?
  - Is a gap for natural expansion required?


# 03 Aesthetics

- Any particular colours, finishes or materials preferred?
- Would you like the floor trim to blend in with the surrounding environment or act as a highlight to define a walkway or breakout area for example?
  - Straight or curved floor trim required (curving diameter requirements)?

# Floor Trim Colours

We offer a choice of colours and finishes to suit virtually any environment. Whether it's a premium bronze finish to blend with the surroundings at a 5-star hotel or to act as a highlight within a high-street retail store, Gradus has a colour and finish to suit your specific needs.

Below you can view all the different colours and finishes based on the products featured within this brochure.



Please note: Due to the limitations of the printing process, colours within this catalogue should not be relied upon for colour matching. An accurate colour match can only be achieved by requesting the relevant product sample(s) from Gradus Technical Support on 01625 428922.

# Floor Trim Colour Availability

To find out which colours and finishes are available within each range, please refer to the following colour availability table.

Non-standard colours are also available and special colours can be matched upon request subject to minimum quantity and lead time. For further information contact Technical Support on 01625 428922.

Material	Colour/Finish	Luxury Trim System	CET5, Clip-Top PVC-u Standard, Clip-Top fx, GT61R, Multi-Trim System PVC-u	Multi-Trim System Aluminium	Clip-Top Metallic, GT61M	AJC-F4, Design Clip, ET-EBF4, JT-EBF4, TP-F4	PPS System	Euro-Clip System	ACS38, ACS52, ACT, ANT, CG, TA	ACS441, ACS444, ACS470S, ET367, ET, JT, RT, TH382, TH383	BCT	TH495	CTR, CVT, PCR, T	BCS, ETR-F7, ETR-GF7, TP-F7	ETR-F0, ETR-GF0, ETR-UF0	ETR-GF8, SCSP, SCS-SF8	SCS, SCSM, SCS-SF8G	ACS-F3
	Polished Chrome	•																
	Satin Chrome	•																
Bronze /	Brushed Stainless Steel	•																
Brass	Pearl Nickel	•																
	Satin Nickel	•																
	Polished Brass / F7	•												•				
	Polished Bronze										•							
	Polished Silver			•														
	F3 Polished									•								•
	Mill Finish / Natural								•									
Aluminium	F0 Natural														•			
	Etched Silver			•														
	F4 Silver Anodised					•	•			•								
	F5 Gold Anodised		_				•						_					
	Black		•										•					
_	Brown		•										•					
Pvc Standard	Granite Bluebell												•					
Otanaara	Dove																	
	Clay		•															
	Burnt Almond				•													
	Zinc				•							•						
Pvc	Doubloon				•							•						
Metallics	Platinum				•							•						
	Silver				•							•						
	H30 - Light Oak							•										
Wood	H20 - Dark Beech							•										
Finish	H22 - Light Beech							•										
	H40 - Maple							•										
Stainless	F8 Polished															•		
Steel	F8G Matt																•	

For Trans-Edge trims see page 19 for details of insert types and colour availability.

# **Transition Strips**

Whether it's for use with LVT or a different type of modular floorcovering such as woods, ceramic tile or carpet tile, our transition strips help to reduce the risk of accidents by providing a safe and neat junction.

Gradus offers a comprehensive selection of everyday profiles ranging from our popular Clip-Top, Clip-Top fx, MTS, Euro-Clip, PPS and Trans-Edge ranges, through to more specialist trims designed to suit particular situations that you may only encounter occasionally.

Our range includes profiles in ramp configurations for joining floorcoverings of differing heights, "twin tops" ideal for floorcoverings of the same or similar heights, profiles for installing directly up to skirting and a variety of one-piece or two-piece profiles depending on the amount of flexibility that may be required.

# Curving

- Many of the Gradus trims in this section can easily be curved by hand, however some trims require a bending machine.
- To rent, buy or for more information about bending machines please contact Technical Support on 01625 428922.

Key

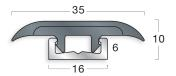


Ø Can be curved by hand.



Ø Bending machine required.

#### **TT35/AFT15**

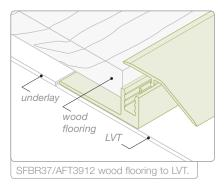


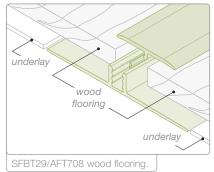
Gradus Clip-Top TT35/AFT15 profile installed at junction between loose lay LVT and carpet tile.



### **Luxury Trim System**

Designed to create an elegant, luxurious appearance within medium traffic applications such as luxury hotels and premium residential developments, these solid brass tops are available in a choice of six premium finishes and are the pefect complement for LVT and other types of modular flooring.





#### **Installation Advice**

- Compressed thickness of carpet should always be a tight fit to the internal gauge of the combined top/base
- Where appropriate a suitable gap must be left between the profile base and the flooring to allow for natural expansion
- Bases should always be fitted on top of resilient floorcoverings when used in a ramp configuration
- Bases should be fitted using cartridge adhesive and screw fixings

CODE / PROFILE	MATERIAL	LENGTH	COLOURS / FINISHES
SFBR37 / AFT398	Brass Top with PVC-u Connector & Aluminium Base Base available with or without carpet gripper	2.715m 0.9m	Polished Chrome Satin Chrome Brushed Stainless Steel Pearl Nickel Satin Nickel Polished Brass
SFBR37 / AFT3912	Brass Top with PVC-u Connector & Aluminium Base Base available with or without carpet gripper	2.715m 0.9m	Polished Chrome Satin Chrome Brushed Stainless Steel Pearl Nickel Satin Nickel Polished Brass
SFBR37 / AFT3916	Brass Top with PVC-u Connector & Aluminium Base Base available with or without carpet gripper	2.715m 0.9m	Polished Chrome Satin Chrome Brushed Stainless Steel Pearl Nickel Satin Nickel Polished Brass
SFBT29 / AFT708  29  11  70	Brass Top with PVC-u Connector & Aluminium Base Base available with or without carpet gripper	2.715m 0.9m	Polished Chrome Satin Chrome Brushed Stainless Steel Pearl Nickel Satin Nickel Polished Brass

Dimensions shown are nominal. Illustrations are 70% size in mm. Products subject to minor design alterations without notice.



8

# **Luxury Trim System**

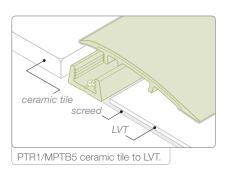
CODE / PROFILE	MATERIAL	LENGTH	COLOURS / FINISHES
SFBT29 / AFT7012	Brass Top with PVC-u Connector & Aluminium Base Base available with or without carpet gripper	2.715m 0.9m	Polished Chrome Satin Chrome Brushed Stainless Steel Pearl Nickel Satin Nickel Polished Brass
SFBT29 / AFT7016	Brass Top with PVC-u Connector & Aluminium Base Base available with or without carpet gripper	2.715m 0.9m	Polished Chrome Satin Chrome Brushed Stainless Steel Pearl Nickel Satin Nickel Polished Brass
SFBT29 / AFT398	Brass Top with PVC-u Connector & Aluminium Base Base available with or without carpet gripper	2.715m 0.9m	Polished Chrome Satin Chrome Brushed Stainless Steel Pearl Nickel Satin Nickel Polished Brass
SFBT29 / AFT3912	Brass Top with PVC-u Connector & Aluminium Base Base available with or without carpet gripper	2.715m 0.9m	Polished Chrome Satin Chrome Brushed Stainless Steel Pearl Nickel Satin Nickel Polished Brass
SFBT29 / AFT3916	Brass Top with PVC-u Connector & Aluminium Base Base available with or without carpet gripper	2.715m 0.9m	Polished Chrome Satin Chrome Brushed Stainless Steel Pearl Nickel Satin Nickel Polished Brass

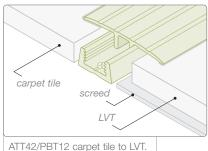
### MTS Multi-Trim System<sup>™</sup> – PVC-u & Aluminium

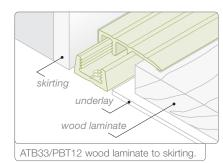
A versatile and simple solution ideal for common interfaces within medium pedestrian and trolley traffic applications such as high street shops, schools, hotels and offices. Available with either PVC-u or aluminium tops, their two-piece construction enables MTS Multi-Trim System to be used with a variety of different floorcoverings including LVT, woods, ceramics and carpet tile.

#### **Installation Advice**

- Compressed thickness of carpet should always be a tight fit to the internal gauge of the combined top/base
- When installed with ceramics, wood or wood laminate flooring a suitable gap must be left between the profile base and the flooring to allow for natural expansion
- Bases should be fitted using cartridge adhesive and screw fixings







#### PVC-u:

CODE / PROFILE	MATERIAL	LENGTH	COLOURS / FINISHES
PTT1 / MPTB5  37  curve on-site  Self-levelling	PVC-u Top PVC-u Base	2.70m	Black Brown Granite Bluebell Dove Clay
PTT1 / MPTB12  37  Curve on-site  Self-levelling	PVC-u Top PVC-u Base	2.70m	Black Brown Granite Bluebell Dove Clay
PTT1 / MPTB16  37  We sold a sold me curve on-site curve on-site 13-16	PVC-u Top PVC-u Base	2.70m	Black Brown Granite Bluebell Dove Clay
PTR1 / MPTB5  60  15.5  Self-levelling	PVC-u Top PVC-u Base	2.70m	Black Brown Granite Bluebell Dove Clay
PTR1 / MPTB12  60  Self-levelling  7  9-12	PVC-u Top PVC-u Base	2.70m	Black Brown Granite Bluebell Dove Clay
PTR1 / MPTB16  60  Self-levelling 13-16	PVC-u Top PVC-u Base	2.70m	Black Brown Granite Bluebell Dove Clay

Dimensions shown are nominal. Illustrations are 70% size in mm. Products subject to minor design alterations without notice.



10

# MTS Multi-Trim System<sup>™</sup> – PVC-u & Aluminium

### **Aluminium:**

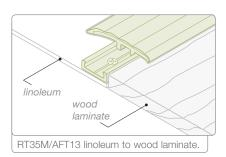
	CODE / PROFILE		MATERIAL	LENGTH	COLOURS / FINISHES
ATT42 / PBT12	17.5 T <sub>8-12</sub>	\$\frac{1}{2} \text{ Self-levelling}	Aluminium Top PVC-u Base	2.70m	Polished Silver Etched Silver
ATT42 / PBT16	17.5 T <sub>12-16</sub>	\$\frac{1}{4} \text{ Self-levelling}	Aluminium Top PVC-u Base	2.70m	Polished Silver Etched Silver
ATB33 / PBT12	33 12-16 17.5 8-12	Self-levelling	Aluminium Top PVC-u Base	2.70m	Polished Silver Etched Silver
ATB33 / PBT16	33 16-20 17.5 12-16	\$ Self-levelling	Aluminium Top PVC-u Base	2.70m	Polished Silver Etched Silver
ATR45 / PBT12	17.5 T 8-12	\$\frac{1}{2} \text{ Self-levelling}	Aluminium Top PVC-u Base	2.70m	Polished Silver Etched Silver
ATR50 / PBT16	50 17.5 12-16	\$\frac{1}{2} \text{ Self-levelling}	Aluminium Top PVC-u Base	2.70m	Polished Silver Etched Silver

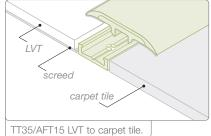
### Clip-Top™

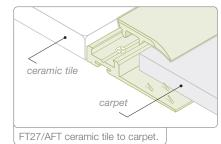
These two-piece profiles are a great solution for heavy pedestrian and medium wheeled traffic environments including department stores, high street shops, hospitals, schools, hotels and offices. The PVC-u tops can be easily replaced if the colour requires changing, or if a small section ever needs changing, without the disruption of renewing the base or disturbing an existing floorcovering, making these perfect for applications that undergo regular refurbishment programmes.

#### **Installation Advice**

- Compressed thickness of carpet should always be a tight fit to the internal gauge of the combined top / base
- Clip-Top bases should always be fitted on top of the resilient floorcovering when used in a ramp configuration
- Bases should be fitted using cartridge adhesive and screw fixings







#### **Curving Clip-Top**

Curves between the minimum and maximum radii can be factory fabricated subject to approval of template or detailed drawing (showing radius details) by the Technical Department. Curves greater than the maximum radius can be curved on-site or by Gradus on request. Curves less than the minimum radius cannot be curved.

Tops		
Profile	Min. Radius mm	Max. Radius mm
FT27	250	800
RT35M	1000	3500
RT42	1000	3500
RT52	800	3500
TT25M	500	800
TT35	250	800

Bases		
Profile	Min. Radius mm	Max. Radius mm
AFT12	250	6000
AFT13	250	6000
AFT14	250	6000
AFT15	250	6000
AFT17	250	7000
AFT28	600	9000



CODE / PROFILE	MATERIAL	LENGTH	COLOURS / FINISHES
TT35 / AFT45  Replaceable To	PVC-u Top Aluminium Base  Base available with or without carpet gripper	2.50m	Black Brown Granite Bluebell Dove Clay
TT35 / AFT15  35  10  Replaceable To	Aluminium Base	2.50m	Black Brown Granite Bluebell Dove Clay
TT35 / DFT80  35  10  Replaceable To	PVC-u Top Aluminium Base  Base available with or without carpet gripper	2.50m	Black Brown Granite Bluebell Dove Clay
TT35 / AFT17  35  13  Replaceable To	Aluminium Base	2.50m	Black Brown Granite Bluebell Dove Clay
TT35 / AFT  35  9  7.5  13  Replaceable Top	PVC-u Top Aluminium Base  Base available with or without carpet gripper	2.50m	Black Brown Granite Bluebell Dove Clay



# Clip-Top™

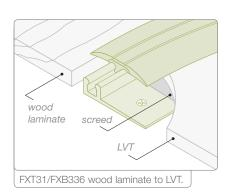
CODE / PROFILE		MATERIAL	LENGTH	COLOURS / FINISHES
TT35 / DFT  35  7.5	Replaceable Tops	PVC-u Top Aluminium Base Base available with or without carpet gripper	2.50m	Black Brown Granite Bluebell Dove Clay
TT25M / AFT14	page 12 Replaceable Tops	Metallic PVC-u Top Aluminium Base	2.50m	Burnt Almond Zinc Doubloon Platinum Silver
TT25M / AFT12	page 12 Replaceable Tops	Metallic PVC-u Top Aluminium Base	2.50m	Burnt Almond Zinc Doubloon Platinum Silver
RT42 / AFT28	page 12 Replaceable Tops	PVC-u Top Aluminium Base	2.50m	Black Brown Granite Bluebell Dove Clay
RT52 / AFT28	page 12 Replaceable Tops	PVC-u Top Aluminium Base	2.50m	Black Brown Granite Bluebell Dove Clay
RT35M / AFT13	page 12 Replaceable Tops	Metallic PVC-u Top Aluminium Base	2.50m	Burnt Almond Zinc Doubloon Platinum Silver
FT27 / AFT15	page 12 Replaceable Tops	PVC-u Top Aluminium Base	2.50m	Black Brown Granite Bluebell Dove Clay
FT27 / AFT45	Replaceable Tops	PVC-u Top Aluminium Base Base available with or without carpet gripper	2.50m	Black Brown Granite Bluebell Dove Clay
FT27 / AFT17	page 12 Replaceable Tops	PVC-u Top Aluminium Base	2.50m	Black Brown Granite Bluebell Dove Clay
FT27 / AFT  27  7.5  13	Replaceable Tops	PVC-u Top Aluminium Base Base available with or without carpet gripper	2.50m	Black Brown Granite Bluebell Dove Clay

# Clip-Top fx®

Featuring a two-piece design, our Clip-Top fx profiles are suitable for medium pedestrian and wheeled traffic applications including high street shops, schools, hotels and offices. They are particularly suited for applications where a regular refurbishment programme is expected or added flexibility to change tops is preferred. A choice of bases are available with aluminium for straights or PVC-u for curves to allow easy forming on-site without the need for any heat application.

#### **Installation Advice**

- Compressed thickness of carpet should always be a tight fit to the internal gauge of the combined top / base
- Clip-Top fx bases should always be fitted on top of the resilient floorcovering when used in a ramp configuration
- Bases should be fitted using cartridge adhesive and screw fixings





PVC-u bases are pre-punched with tabs and fixing holes for on-site curving. Latex screed should be used with LVT floorcoverings to prevent pre-punched base shadowing through.



Aluminium bases have a solid flange for straight lengths.

CODE / PROFILE		MATERIAL	LENGTH	COLOURS / FINISHES
FXT21 / FXB336	400mm min curve on-site Replaceable Tops	PVC-u Top PVC-u Base	2.50m	Black Brown Granite Bluebell Dove Clay
FXT21 / AFT336	Replaceable Tops	PVC-u Top Aluminium Base	2.50m	Black Brown Granite Bluebell Dove Clay
FXT21 / FXB339	400mm min curve on-site  Replaceable Tops	PVC-u Top PVC-u Base	2.50m	Black Brown Granite Bluebell Dove Clay
FXT21 / AFT339	Replaceable Tops	PVC-u Top Aluminium Base	2.50m	Black Brown Granite Bluebell Dove Clay
FXT21 / FXB3312	400mm min curve on-site  Replaceable Tops	PVC-u Top PVC-u Base	2.50m	Black Brown Granite Bluebell Dove Clay
FXT21 / AFT3312  22  14  12  18	Replaceable Tops	PVC-u Top Aluminium Base	2.50m	Black Brown Granite Bluebell Dove Clay



# Clip-Top fx®

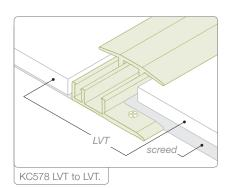
	CODE / PROFILE		MATERIAL	LENGTH	COLOURS / FINISHES
FXT31 / FXB336	12	400mm min curve on-site  Replaceable Tops	PVC-u Top PVC-u Base	2.50m	Black Brown Granite Bluebell Dove Clay
FXT31 / AFT336	12	Replaceable Tops	PVC-u Top Aluminium Base	2.50m	Black Brown Granite Bluebell Dove Clay
FXT31 / FXB339	9 15	400mm min curve on-site  Replaceable Tops	PVC-u Top PVC-u Base	2.50m	Black Brown Granite Bluebell Dove Clay
FXT31 / AFT339	9 15	Replaceable Tops	PVC-u Top Aluminium Base	2.50m	Black Brown Granite Bluebell Dove Clay
FXT31 / FXB3312	12 18	400mm min curve on-site  Replaceable Tops	PVC-u Top PVC-u Base	2.50m	Black Brown Granite Bluebell Dove Clay
FXT31 / AFT3312	12 18	Replaceable Tops	PVC-u Top Aluminium Base	2.50m	Black Brown Granite Bluebell Dove Clay
FXR40 / FXB336	6 12	curve on-site	PVC-u Top PVC-u Base	2.50m	Black Brown Granite Bluebell Dove Clay
FXR40 / AFT336	6 12	Replaceable Tops	PVC-u Top Aluminium Base	2.50m	Black Brown Granite Bluebell Dove Clay

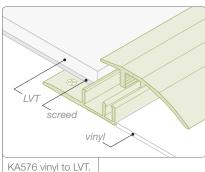
### **Design-Clip**

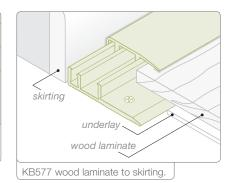
Provides a neat finish at junctions between hard floors such as LVT, wood and wood laminate, whilst also allowing room for natural expansion. Our Design-Clip profiles are suitable for use within medium traffic environments including commercial offices, hotels and restaurants.

#### **Installation Advice**

- Bases should be fitted using cartridge adhesive and screw fixings.
- When installed with floorcoverings that require room for natural expansion, a suitable gap must be left between the profile base and the floorcovering to allow for that expansion.







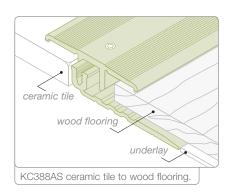
CODE / PROFILE	MATERIAL	LENGTH	COLOURS / FINISHES
NA576  7 no.4  4-7 ↑  27  Self-levelling	Aluminium Top Aluminium Base	2.70m	F4 Silver Anodised
NC578  7 no.4  4-7 \$\frac{24}{1}\$ Self-levelling	Aluminium Top Aluminium Base	2.70m	F4 Silver Anodised
NEW KB577  no.4  4-7   7-10  Self-levelling	Aluminium Top Aluminium Base	2.70m	F4 Silver Anodised

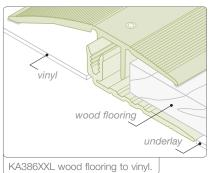
### **PPS® System**

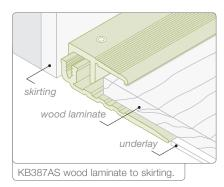
These two-piece profiles feature a unique patented linking screw enabling them to accomodate various heights of modular floorcoverings including LVT, whilst also allowing room for natural expansion where necessary. This range is ideal for use within medium traffic applications such as commercial offices and restaurants.

#### **Installation Advice**

- Bases should be fitted using cartridge adhesive and screw fixings.
- When installed with floorcoverings that require room for natural expansion, a suitable gap must be left between the profile base and the floorcovering to allow for that expansion.







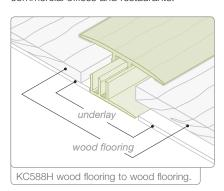
	CODE / PROFILE		MATERIAL	LENGTH	COLOURS / FINISHES
KC388AS	(∑) T10 Torx™ Screw	Adjustable height	Aluminium Top Aluminium Base	2.70m	F4 Silver Anodised F5 Gold Anodised
KC388XXL  7-16 ↓	T15 Torx™ Screw	Adjustable height	Aluminium Top Aluminium Base	2.70m	F4 Silver Anodised F5 Gold Anodised
7-11 40	T10 Torx™ Screw	Adjustable height	Aluminium Top Aluminium Base	2.70m	F4 Silver Anodised F5 Gold Anodised
9-18 ↑	© T15 Torx™ Screw	Adjustable height	Aluminium Top Aluminium Base	2.70m	F4 Silver Anodised F5 Gold Anodised
KB387AS	© T10 Torx™ Screw  22-  10-14	Adjustable height	Aluminium Top Aluminium Base	2.70m	F4 Silver Anodised F5 Gold Anodised
KB387XXL  7-16   40	(∑) T15 Torx <sup>™</sup> Screw	Adjustable height	Aluminium Top Aluminium Base	2.70m	F4 Silver Anodised F5 Gold Anodised

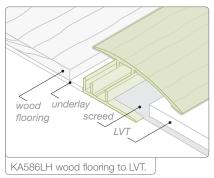
# **Euro-Clip**<sup>™</sup> System

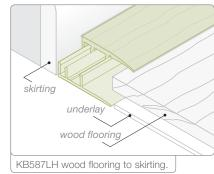
A range of two-piece wood-effect profiles that enable you to create a coordinating, safe transition and the perfect complement for LVT, wood or wood laminate, allowing room for natural expansion where necessary. Euro-Clip profiles are suitable for use within medium traffic applications such as commercial offices and restaurants.

#### **Installation Advice**

- Bases should be fitted using cartridge adhesive and screw fixings.
- When installed with floorcoverings that require room for natural expansion, a suitable gap must be left between the profile base and the floorcovering to allow for that expansion.







CODE / PROFILE		MATERIAL	LENGTH	COLOURS / FINISHES
KC588LH  6-10 ↑ \$8-12	Self-levelling	Aluminium Top Aluminium Base	2.70m	H30 Light Oak H20 Dark Beech H22 Light Beech H40 Maple
KC588H  10-16 ↑	\$ Self-levelling	Aluminium Top Aluminium Base	2.70m	H30 Light Oak H20 Dark Beech H22 Light Beech H40 Maple
KA586LH  0-4 1	\$ Self-levelling	Aluminium Top Aluminium Base	2.70m	H30 Light Oak H20 Dark Beech H22 Light Beech H40 Maple
KA586H  0-6 ↑ 12-18	\$ Self-levelling	Aluminium Top Aluminium Base	2.70m	H30 Light Oak H20 Dark Beech H22 Light Beech H40 Maple
KB587LH  6-10 ↑	Self-levelling	Aluminium Top Aluminium Base	2.70m	H30 Light Oak H20 Dark Beech H22 Light Beech H40 Maple
10-16 ↑ 14-20	Self-levelling	Aluminium Top Aluminium Base	2.70m	H30 Light Oak H20 Dark Beech H22 Light Beech H40 Maple

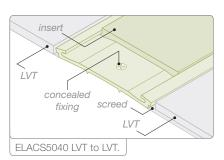


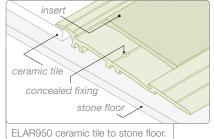
### Trans-Edge® - Trims

Designed for the most demanding environments our Trans-Edge range is ideal where frequent heavy foot and wheeled traffic can be expected such as railway stations, airports and hospitals. We offer a choice of Elite inserts depending on the level of slip-resistance needed, Elite standard interior inserts for interior dry conditions or Elite Xtra-grip inserts for interior areas at risk of becoming wet.

#### **Installation Advice**

- Aluminium channels are fixed using screws and cartridge adhesive. Elite insert is then fitted into channel to allow concealed fixings
- If used with carpet, compressed thickness of carpet should always be a tight fit to the internal gauge of the profile
- When installed with ceramics, wood or wood laminate flooring a suitable gap must be left between the profile and the flooring to allow for natural expansion
- Ramp profiles should always be fitted on top of resilient floorcoverings



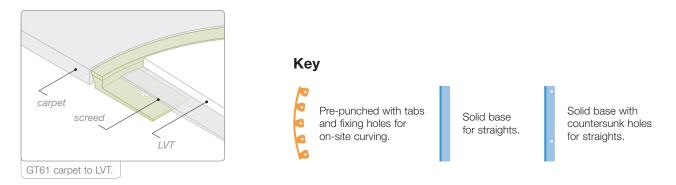


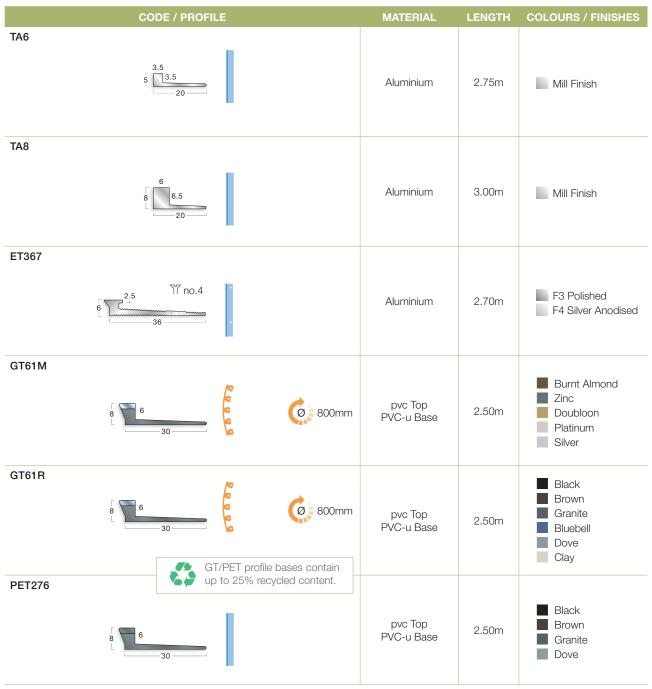
Elite Insert supplied separately to channel	Coil Length
ELINS30 - Interior	15m coil
ELINS40 - Interior	25m coil
ELINS50 - Interior	25m coil
ELINSXG30 - Xtra-grip	15m coil
ELINSXG50 - Xtra-grip	15m coil

	CODE / PROFILE	MATERIAL	LENGTH	COLOURS / FINISHES
ELACS5040	77 no.6	Aluminium	2.50m	Elite Xtra-grip Insert
	4[	PVC-u Insert (ELINS40)	See chart above	ELINSXG  All ELAR profiles
ELAR530	\\\7 no.6	Aluminium	2.50m	Onyx
	54 T H-10	PVC-u Insert (ELINS30 or ELINSXG30)	See chart above	Graphite Quarry Ochre
ELAR830	\7 no.6	Aluminium	2.50m	Elite Interior Insert
	65 F-11 5.5	PVC-u Insert (ELINS30 or ELINSXG30)	See chart above	ELINS  All ELAR & ELACS profiles
ELAR950	77 no.6	Aluminium	2.50m	Jet Coffee
	12→ † 84	PVC-u Insert (ELINS50 or ELINSXG50)	See chart above	Lead Steel Snowdrift
ELAR1250	\\7 no.6	Aluminium	2.50m	ELACS5040
	12→ ↑ 12	PVC-u Insert (ELINS50 or ELINSXG50)	See chart above	ELAR950 ELAR1250 ELAR1550 also available with
ELAR1550	no.6	Aluminium	2.50m	Ink Burgundy
	13→ 15	PVC-u Insert (ELINS50 or ELINSXG50)	See chart above	Midnight Evergreen Ocean Poppy
ELAR1830	77 no.6	Aluminium	2.50m	Cloud Linen Glacier
	12-H	PVC-u Insert (ELINS30 or ELINSXG30)	See chart above	Canvas Buttercup

### **Edge Trims**

Our Edge Trims are compatable with a huge variety of flooring types including LVT, wood laminate and carpet tile, providing a neat joint between floorcoverings.

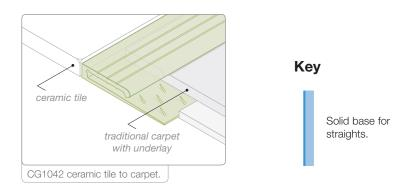






### **Nap Trims**

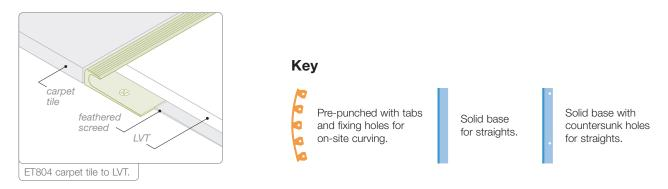
Typically used when joining carpet, carpet tile or traditional carpet with underlay to a hard floorcovering such as LVT, wood laminate or ceramics. Nap Trims allow the edges of the carpet to be concealed, resulting in a neat finish and protecting the raw edges.

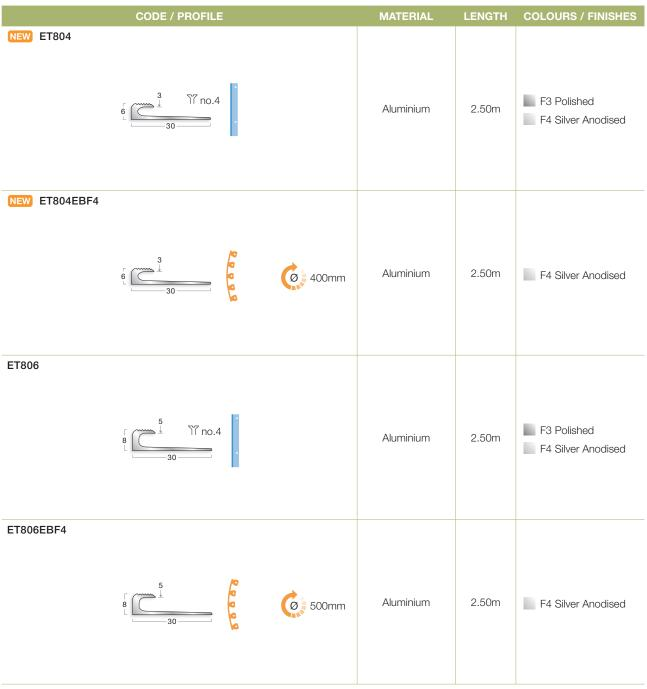


	CODE / PROFILE	MATERIAL	LENGTH	COLOURS / FINISHES
ANT27	9 6 → † 2.5	Aluminium	2.44m 2.75m 3.20m	Mill Finish
ANT355	5 36	Aluminium  Available with  or without  carpet gripper	2.44m 2.75m 3.20m	Mill Finish
CG1042	8 44	Aluminium  Available with  or without  carpet gripper	2.44m 2.75m 3.20m	Mill Finish
BCT16	6	Bronze  Available with  or without  carpet gripper	2.50m 2.75m 3.20m	Polished
BCT18	16	Bronze  Available with  or without  carpet gripper	2.50m 2.75m 3.20m	Polished

### **Square Edge Trims**

Useful for hiding any slight imperfections in joints or cuts, these profiles are compatible for use with a variety of modular flooring types including LVT, carpet tile, wood and wood laminate at a junction with other flooring materials such as carpet, ceramics and wood. We supply selected profiles with pre-punched bases and tabs for on-site curving as indicated within the table below.





Dimensions shown are nominal. Illustrations are 70% size in mm. Products subject to minor design alterations without notice.



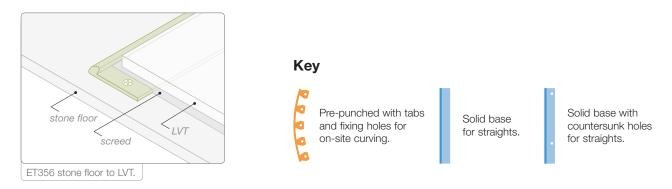
22

# **Square Edge Trims**

	CODE / PROFILE	MATERIAL	LENGTH	COLOURS / FINISHES
ET805				
	7 7 no.4	Aluminium	2.50m	F3 Polished F4 Silver Anodised
ET805EBF4				
	10	Aluminium	2.50m	F4 Silver Anodised
ACT48				
	12 8	Aluminium  Available with or without carpet gripper	3.20m	Mill Finish
ET210				
	7.2 - 8.2 11 77 no.4	Aluminium	2.70m	F3 Polished F4 Silver Anodised
ET210EBF4				
	7.2 - 8.2  3000mm  28  Bending machine required see page 6	Aluminium	2.70m	F4 Silver Anodised
ET212				
	9 - 10.2 13	Aluminium	2.70m	F3 Polished F4 Silver Anodised
ET212EBF4				
	9 - 10.2 Ø 3000mm	Aluminium	2.70m	F4 Silver Anodised
	Bending machine required see page 6			

# **Finishing Trims**

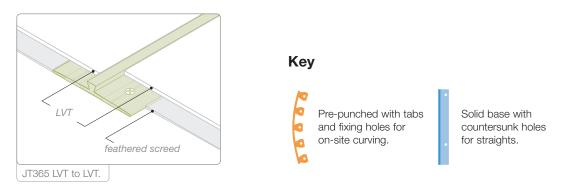
Used to form a neat and clean finish to the edge of a floorcovering where it either finishes or meets another floorcovering. Finishing trims protect the raw edge of floorcoverings, thus extending the life of the floorcovering. In addition, they ensure a safe transition and prevent the edge of the floorcovering from becoming a trip hazard.



	CODE / PROFILE	MATERIAL	LENGTH	COLOURS / FINISHES
ACT61	5.5	Aluminium	2.50m	Mill Finish
ACT81	7.5	Aluminium	2.50m	Mill Finish
ET356	2.5 \\\\\\\\\\\\\\\\\\\\\\\\\\\\\\\\\\\\	Aluminium	2.50m	F3 Polished F4 Silver Anodised
ET356EBF4	□ <u>18</u> □	400mm Aluminium 800mm	2.50m	F4 Silver Anodised
ET359	5 Yr no.4	Aluminium	2.50m	F3 Polished F4 Silver Anodised
ET359EBF4	18	400mm Aluminium 800mm	2.50m	F4 Silver Anodised

### **Joint Trims**

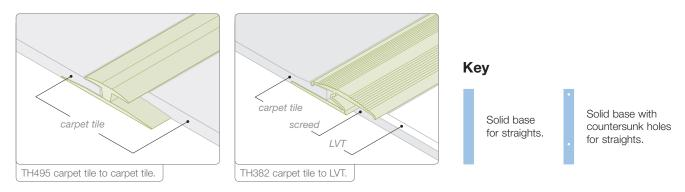
Provide a neat junction between two floorcoverings of the same height, for instance where a wood effect LVT meets a mineral effect LVT. These profiles also protect the edges of the floorcoverings and provide a safe transition. Profiles are available pre-drilled with countersunk fixing holes or pre-punched with tabs and fixing holes for on-site curving as indicated within the table below.



	CODE / PROFILE	MATERIAL	LENGTH	COLOURS / FINISHES
JT365	3 Y7 no.4 	Aluminium	3.00m	F3 Polished F4 Silver Anodised
JT365EBF4	34 5 6 400mm	Aluminium	3.00m	F4 Silver Anodised
JT366	77, 4 17 no.4 6	Aluminium	2.70m	F3 Polished F4 Silver Anodised
JT366EBF4	36 6 400mm	Aluminium	2.70m	F4 Silver Anodised

#### **Threshold Trims**

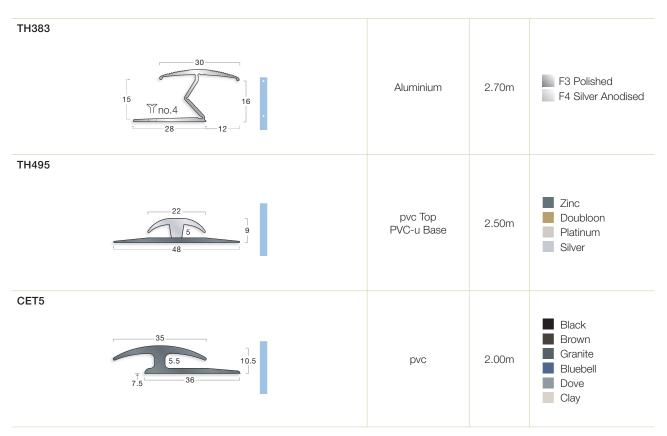
Commonly used at door interfaces or when defining changes in areas to create a safe transition, our range of Threshold Trims contains profiles to suit floorcoverings of the same height or slightly differing heights. Threshold Trims provide a neat finish and protect against any damage.



CODE / PROFILE	MATERIAL	LENGTH	COLOURS / FINISHES
TH382	Aluminium	2.70m	F3 Polished F4 Silver Anodised



TH382 and TH383 - the top section should be lightly dressed down using a rubber mallet after installation to ensure a tight fit to edges of both floorcoverings.



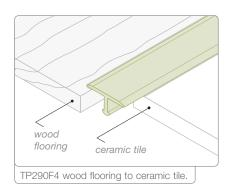
Dimensions shown are nominal. Illustrations are 70% size in mm. Products subject to minor design alterations without notice.



26

#### **Transition T Profiles**

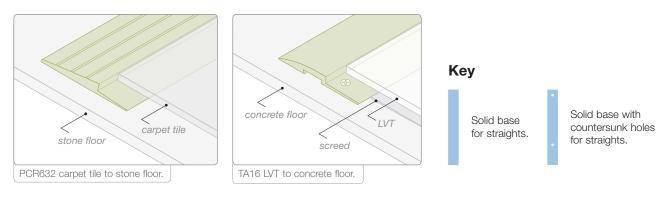
Designed for joining floorcoverings of the same, or slightly differing, heights, our Transition T profiles allow any slight imperfections to the joints and cuts to be hidden. They allow a gap for natural expansion and can also be curved on-site using a bending machine for shaped edges. To rent, buy or for more information about bending machines, please contact our Technical Support department on 01625 428922. An additional benefit of this range is that it can be fitted after the floorcoverings have already been installed, making these an ideal solution where diffent trades have installed each floorcovering, e.g. ceramics contractors and flooring contractors.



	CODE / PROFILE	MATERIAL	LENGTH	COLOURS / FINISHES
TP290F4	6.5 6 500mm  Bending machine required see page 6	Aluminium	2.70m	F4 Silver Anodised
TP290F7	Bending machine required see page 6	Brass	2.70m	F7 Polished
TP291F4	Bending machine required see page 6	Aluminium	2.70m	F4 Silver Anodised
TP295F4	Bending machine required see page 6	Aluminium	2.70m	F4 Silver Anodised
TP293F4	Bending machine required see page 6	Aluminium	2.70m	F4 Silver Anodised

### Ramp Edges - Pvc & Aluminium

Ideal for joining a variety of floorcoverings ranging from LVT, woods or carpet tile to floorcoverings of a lower height such as stone, concrete or resilient flooring. Our Ramp Edge profiles ensure a safe transition between floorcoverings and protect the edges to minimise the risk of damage.



#### Pvc:



Dimensions shown are nominal. Illustrations are 70% size in mm. Products subject to minor design alterations without notice.



28

# Ramp Edges – Pvc & Aluminium

### **Aluminium:**

	CODE / PROFILE	MATERIAL	LENGTH	COLOURS / FINISHES
RT264	77 no.4 2.5-5	Aluminium	2.70m	F3 Polished
RT265	28 .			F4 Silver Anodised
	₩ no.4 5-7 .	Aluminium	2.70m	F3 Polished F4 Silver Anodised
TA16	3.5 5	Aluminium	2.75m	Mill Finish
RT330	19 3 17 no.4 38	Aluminium	2.70m	F3 Polished F4 Silver Anodised
RT250S	77 no.6	Aluminium	2.70m	F3 Polished F4 Silver Anodised
RT247	17 no.4 0-18 40 17 no.4	Aluminium	2.70m	F3 Polished F4 Silver Anodised
RT245	22 24 24 52 52	Aluminium	2.70m	F3 Polished F4 Silver Anodised

Our collection of Multi-Purpose Trims offers incredible versatility with a wide selection of sizes available to suit floorcoverings ranging from LVT to wood flooring.

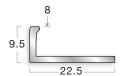
Featuring a reduced visible surface, these profiles are ideal for areas where a clean, subtle transition is required, allowing the trim to blend in with the surrounding environment and floorcoverings.

Available in a choice of either aluminium, brass or stainless steel finishes, you can choose the trim that best suits your particular application.

Depending on the floorcoverings to be fitted, we offer three base options, which are highlighted next to each profile by the relevant symbol (symbol key can be found on page 32):

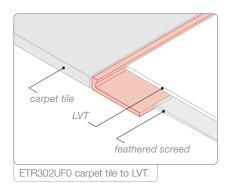
- Solid base suitable for straights.
- Pre-punched base with tabs and fixing holes for on-site curving.
- Perforated base with fixing holes for straights and use with ceramics.

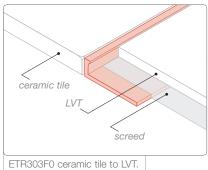
#### ETR303F0

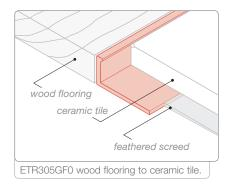


Gradus ETR303F0 Multi-Purpose Trim creating a safe transition between LVT and ceramic tile.





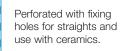





### Key









#### **Aluminium:**

	CODE / PROFILE	MATERIAL	LENGTH	COLOURS / FINISHES
ETR299F0	3.5 2 200m	m Aluminium	2.50m	F0 Natural
ETR299UF0	3.5 2 2 21 21	Aluminium	2.50m	F0 Natural
ETR299GF0	3.5	Aluminium	2.50m	F0 Natural
NEW ETR300F0	2.5 4 2 200m	m Aluminium	2.50m	F0 Natural
NEW ETR300UF0	2.5 4 ————————————————————————————————————	Aluminium	2.50m	F0 Natural



	CODE / PROFILE		MATERIAL	LENGTH	COLOURS / FINISHES
NEW ETR300GF0					
	2.5 4 2 5 6		Aluminium	2.50m	F0 Natural
ETR301F0					
	4.5 21 21	Ø 200mm	Aluminium	2.50m	F0 Natural
ETR301UF0					
	4.5 21		Aluminium	2.50m	F0 Natural
ETR301GF0					
Emourard	4.5 21		Aluminium	2.50m	F0 Natural
ETR302F0					
	6 21 21	Ø 220mm	Aluminium	2.50m	F0 Natural
ETR302UF0					
	6 21-		Aluminium	2.50m	F0 Natural
ETR302GF0					
	6 21 21		Aluminium	2.50m	F0 Natural
ETR307F0					
	7.5	Ø 220mm	Aluminium	2.50m	F0 Natural

	CODE / PROFILE	MATERIAL	LENGTH	COLOURS / FINISHES
ETR307UF0	7.5	Aluminium	2.50m	F0 Natural
ETR307GF0	22.5			
	7.5	Aluminium	2.50m	F0 Natural
ETR303F0	9.5 8 240mm	Aluminium	2.50m	F0 Natural
ETR303UF0	9.5 22.5 240mm			
ETHOUSUFU	9.5 €	Aluminium	2.50m	F0 Natural
ETR303GF0	22.5			
ETROUSGEU	9.5	Aluminium	2.50m	F0 Natural
ETR304F0	22.5——			
	10.5 12 22.5 240mm	Aluminium	2.50m	F0 Natural
ETR304UF0				
	10.5	Aluminium	2.50m	F0 Natural

	CODE / PROFILE	MATERIAL	LENGTH	COLOURS / FINISHES
ETR304GF0	10.5	Aluminium	2.50m	F0 Natural
ETR305F0	14 12.5 Ø 240mm	Aluminium	2.50m	F0 Natural
ETR305UF0	14 12.5	Aluminium	2.50m	F0 Natural
ETR305GF0	14	Aluminium	2.50m	F0 Natural
ETR306F0	16.5 15 0 450mm	Aluminium	2.50m	F0 Natural
ETR306UF0	16.5	Aluminium	2.50m	F0 Natural
ETR306GF0	16.5 T5	Aluminium	2.50m	F0 Natural

	CODE / PROFILE	MATERIAL	LENGTH	COLOURS / FINISHES
NEW ETR312F0	19.5 18 22.5 450mm	Aluminium	2.50m	F0 Natural
NEW ETR312UF0	19.5	Aluminium	2.50m	F0 Natural
NEW ETR312GF0	19.5	Aluminium	2.50m	F0 Natural
ETR309F0	23.5 \( \tilde{\O} \) 450mm	Aluminium	2.50m	F0 Natural
ETR309UF0	23.5	Aluminium	2.50m	F0 Natural
ETR309GF0	23.5	Aluminium	2.50m	F0 Natural

### **Stainless Steel:**

	CODE / PROFILE	MATERIAL	LENGTH	COLOURS / FINISHES
ETR301GF8				
	4.5	Stainless Steel	2.50m	F8 Polished
ETR302GF8				
	4.5	Stainless Steel	2.50m	F8 Polished
ETR307GF8				
	7.5	Stainless Steel	2.50m	F8 Polished
ETR303GF8				
	9.5	Stainless Steel	2.50m	F8 Polished
ETR304GF8				
	12 22.5	Stainless Steel	2.50m	F8 Polished
ETR305GF8				
	14 12.5	Stainless Steel	2.50m	F8 Polished
ETR306GF8				
	16.5 To 15 T	Stainless Steel	2.50m	F8 Polished
ETR309GF8				
	23.5	Stainless Steel	2.50m	F8 Polished

 $<sup>\</sup>blacktriangle$  Note there is a +/- 0.5mm tolerance on the height of stainless steel multi-purpose trims.

### **Brass:**

	CODE / PROFILE		MATERIAL	LENGTH	COLOURS / FINISHES
ETR301F7					
	4.5	Ø 200mm	Brass	2.50m	F7 Polished
ETR301GF7					
	4.5		Brass	2.50m	F7 Polished
ETR302F7					
	6 21 21	Ø 220mm	Brass	2.50m	F7 Polished
ETR302GF7					
	4.5 4.5 21		Brass	2.50m	F7 Polished
ETR307F7					
	7.5	Ø 220mm	Brass	2.50m	F7 Polished
ETR307GF7					
	7.5		Brass	2.50m	F7 Polished
ETR303F7					
	9.5	Ø 240mm	Brass	2.50m	F7 Polished
ETR303GF7	_				
	9.5		Brass	2.50m	F7 Polished



	CODE / PROFILE		MATERIAL	LENGTH	COLOURS / FINISHES
ETR304F7	10.5	Ø 400mm	Brass	2.50m	F7 Polished
ETR304GF7	10.5		Brass	2.50m	F7 Polished
ETR305F7	14	Ø 400mm	Brass	2.50m	F7 Polished
ETR305GF7	14 12.5		Brass	2.50m	F7 Polished
ETR306F7	16.5	Ø 450mm	Brass	2.50m	F7 Polished
ETR306GF7	16.5		Brass	2.50m	F7 Polished
ETR309F7	23.5	Ø 450mm	Brass	2.50m	F7 Polished
ETR309GF7	23.5		Brass	2.50m	F7 Polished

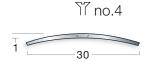
Our collection of Cover Strips are designed for joining floorcoverings of a similar thickness and are typically used at door thresholds where two floorcoverings meet.

Not only do they ensure a neat and safe junction between floorcoverings, but they also help to protect the exposed edges of the floorcoverings from damage.

A variety of Cover Strips are available with a choice of central or side-drilled countersunk fixing holes. AJC profiles offer superb flexibility and can also be used as expansion joint covers where required.

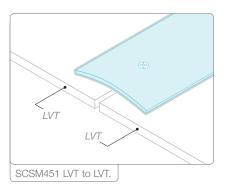
Profiles are available in a selection of materials ranging from aluminium, stainless steel and brass, complemented by a great choice of finishes including mill, matt, silver anodised and polished to suit your specific needs.

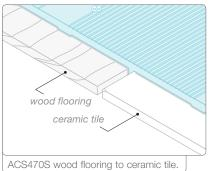
### **SCSM451**

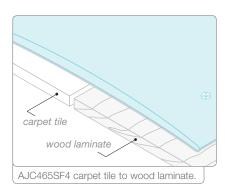


Gradus SCSM451 Cover Strip providing a safe and neat join between two types of LVT.









Key

Pre-drilled with central countersunk holes.

Pre-drilled with side countersunk holes.

Pre-drilled with offset countersunk holes.

#### **Stainless Steel:**

CODE / PROFILE	MATERIAL	LENGTH	COLOURS / FINISHES
SCSM471  \( \text{\text{\$\tilde{1}\$} \$\text{\$\ext{\$\text{\$\exititt{\$\text{\$\exititt{\$\text{\$\e	Stainless Steel	2.70m	F8G Matt
\$C\$P471	Stainless Steel	2.70m	F8 Polished
SCS471SF8G  To no.4 side drilled in the side d	Stainless Steel	2.70m	F8G Matt
SCS471SF8  To no.4 side drilled in the side dr	Stainless Steel	2.70m	F8 Polished
SCSM451  \[ \tag{77 no.4} \]  \[ \tag{1} \]  \[ \tag{30} \]  .	Stainless Steel	2.70m	F8G Matt



	CODE / PROFILE	MATERIAL	LENGTH	COLOURS / FINISHES
SCSP451	₹₹ no.4 1 30	Stainless Steel	2.70m	F8 Polished
SCS451SF8G	77 no.4 side drilled	Stainless Steel	2.70m	F8G Matt
SCS451SF8	T no.4 side drilled	Stainless Steel	2.70m	F8 Polished
SCSM454	1	Stainless Steel	2.70m	F8G Matt
SCSP454	¶ no.4	Stainless Steel	2.70m	F8 Polished
SCS454SF8G	Too.4 side drilled	Stainless Steel	2.70m	F8G Matt
SCS454SF8	Too.4 side drilled	Stainless Steel	2.70m	F8 Polished
SCSM455	↑ no.4 1.2	Stainless Steel	2.70m	F8G Matt
SCSP455	₩ no.4 1.2 50	Stainless Steel	2.70m	F8 Polished

	CODE / PROFILE	MATERIAL	LENGTH	COLOURS / FINISHES
SCSM474	\text{\text{77 no.6}}{2}	Stainless Steel	2.70m	F8G Matt
SCS474SF8G	Too.6 side drilled	Stainless Steel	2.70m	F8G Matt
SCSM475	77 no.6 2 50	Stainless Steel	2.70m	F8G Matt
SCS475SF8G	Too.6 side drilled	Stainless Steel	2.70m	F8G Matt

### **Brass:**


<b>D</b> . a.c.	000E / DD0EU E		LENGTH	
	CODE / PROFILE	MATERIAL	LENGTH	COLOURS / FINISHES
BCS452F7	₩ no.4 1.2 30	Brass	2.70m	F7 Polished
BCS454F7	77 no.4 1.2	Brass	2.70m	F7 Polished
BCS455F7	↑↑ no.4 1.2	Brass	2.70m	F7 Polished

Dimensions shown are nominal. Illustrations are 70% size in mm. Products subject to minor design alterations without notice.



44

#### **Aluminium:**





# **Skirting & Coving**

MAS90 Aluminium Skirtings	48
MSS790 Stainless Steel Skirtings	49
MAS95 Interlocking Aluminium Skirtings	50
MAS97 Interlocking Aluminium Skirting	51
Aluminium Cove Formers	52

# **Skirting & Coving**

Our skirting & cove formers provide a neat, clean and safe solution for junctions where the floor meets the wall. Gradus profiles are the perfect complement for any LVT and other types of modular floorcoverings such as woods, ceramics and carpet tile.


Below are a variety of considerations to help ensure that you select the appropriate skirting or coving profile for the job at hand.

### What to consider when selecting a Skirting or Coving?

- The type of environment?
- The type of floorcovering(s) and the thickness of these?
- Is there a requirement for the floorcovering to continue up the wall?
- Any additional functionality requirements such as concealing cables?
- Number of end caps, junctions, external or internal corners and any other accessories required?
  - Is "wall-to-floor expansion" necessary?
  - What specific look you are hoping to achieve?
  - Does the skirting ideally need to sit on top of the floorcovering?
    - Is there a particular colour or finish required?

## **Colour Availability**

		MAS90 Range	MAS95 Range	MAS97 Range	MSS790 Range	CVA870IW	CVA927
	F4 Silver Anodised Aluminium					•	•
"	Silver Anodised Aluminium	•	•	•			
Metals	F6 Bronze Anodised Aluminium					•	
_	F9 Sand Anodised Aluminium					•	
	Satin Stainless Steel				•		



Please note: Due to the limitations of the printing process, colours within this catalogue should not be relied upon for colour matching.

An accurate colour match can only be achieved by requesting the relevant product sample(s) from Gradus Technical Support on 01625 428922.

## **MAS90 Aluminium Skirtings**



These silver anodised aluminium profiles create a modern hi-tech finish and are designed to sit on top of floorcoverings. The capped toe design makes them a great solution for hiding wall-to-floor expansion gaps.

A selection of metal accessories including end caps, junctions and corners are also available for our MAS90 profiles, all supplied in a silver anodised finish to ensure neat and tidy finishing on site.

MAS90 profiles are fixed to the wall using appropriate adhesive.

CODE / PROFILE	FINISHES	LENGTH	END CAPS	JUNCTION	EXTERNAL CORNER	INTERNAL CORNER
MAS90/6SF	Silver Anodised Aluminium *	2.00m	MAS90/6MP	MAS90/6MG	MAS90/6ME	MAS90/6MI
MAS90/8SF	Silver Anodised Aluminium *	2.00m	MAS90/8MP	MAS90/8MG	MAS90/8ME	MAS90/8MI
MAS90/10SF	Silver Anodised Aluminium *	2.00m	MAS90/10MP	MAS90/10MG	MAS90/10ME	MAS90/10MI

<sup>\*</sup> Note: Additional finishes are available on request subject to minimum quantities and lead times.

All accessories are supplied in packs of 4 except for End Caps which are supplied as 4 sets of 2 (one left hand and one right hand).



## **MSS790 Stainless Steel Skirtings**



Featuring a stainless steel satin finish, this range is ideal for use in areas where a modern hi-tech finish is required. Designed to sit on top of a variety of floorcoverings, the capped toe design allows wall-to-floor expansion gaps to be hidden.


A choice of metal accessories including end caps, junctions and corners are also available in a satin finish for a consistent look.

MSS790 profiles are fixed to the wall using appropriate adhesive.

CODE / PROFILE	FINISHES	LENGTH	END CAPS	JUNCTION	EXTERNAL CORNER	INTERNAL CORNER
MSS790/6SF	Stainless Steel Satin Finish	2.70m	MSS790/6MPS	MSS790/6MGS	MSS790/6MES	MSS790/M6IS
MSS790/8SF	Stainless Steel Satin Finish	2.70m	MSS790/8MPS	MSS790/8MGS	MSS790/8MES	MSS790/M8IS

All accessories are supplied in packs of 4 except for End Caps which are supplied as 4 sets of 2 (one left hand and one right hand).

## **MAS95 Interlocking Aluminium Skirtings**



Ideal for use in areas where a modern finish is required, these silver anodised aluminium profiles feature interlocking aluminium brackets and are suitable for most types of modular floorcoverings including LVT, carpet tile, wood, wood laminate and ceramic tiles. The design allows low voltage cables for computers or telephones to be concealed behind the skirting profile and out of view for a clean look.

We offer a variety of accessories such as end caps, junctions and corners in a silver finish PVC-u to co-ordinate with our MAS95 profiles.

MAS95 profiles are fixed to the wall using screw fixings.

CODE / PROFILE	FINISHES	LENGTH	END CAPS	JUNCTION	EXTERNAL CORNER	INTERNAL CORNER
MAS95/7SF	Silver Anodised Aluminium with interlocking aluminium fixing brackets	2.00m *	MAS95/7P	MAS95/7G	MAS95/7E	MAS95/7I
MAS95/10SF	Silver Anodised Aluminium with interlocking aluminium fixing brackets	2.00m*	MAS95/10P	MAS95/10G	MAS95/10E	MAS95/10I

<sup>\*</sup> Note: 3 fixing brackets supplied per length.

All accessories are supplied in packs of 4 except for End Caps which are supplied as 4 sets of 2 (one left hand and one right hand).

## **MAS97 Interlocking Aluminium Skirting**



Suitable for use in areas where a modern finish is required, the MAS97 range features a silver anodised aluminium finish to complement a range of modular floorcoverings including LVT, carpet tiles, wood, wood laminate and ceramic tiles. Designed with interlocking aluminium brackets, these profiles are ideal for use within applications where low voltage cables for computers or telephones need to be concealed.

We offer a variety of accessories such as end caps, junctions and corners in a silver finish PVC-u to co-ordinate with this range of profiles.

MAS97 profiles are fixed to the wall using screw fixings.

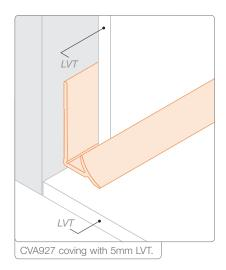
CODE / PROFILE	FINISHES	LENGTH	END CAPS	JUNCTION	EXTERNAL CORNER	INTERNAL CORNER
MAS97/8SF	Silver Anodised Aluminium with interlocking aluminium fixing brackets	2.00m *	MAS97/8P	MAS97/8G	MAS97/8E	MAS97/8I

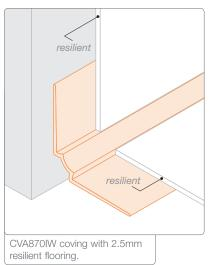
\* Note: 3 fixing brackets supplied per length.

All accessories are supplied in packs of 4 except for End Caps which are supplied as 4 sets of 2 (one left hand and one right hand)

## **Aluminium Cove Formers**

Aluminium Cove Formers are perfect for use with LVT as they allow the flooring material to be coved up the wall to create a neat finish where the two meet. Our Aluminium Cove Formers are supplied in two designs with a range of anodised finishes available to complement a wide variety of floorcoverings, making them ideal for premium environments.





CODE / PROFILE	MATERIAL	LENGTH	COLOURS / FINISHES
NEW CVA927	Aluminium	2.50m	F4 Silver Anodised
NEW CVA870IW	Aluminium	2.50m	F4 Silver Anodised F6 Bronze Anodised F9 Sand Anodised

# Visit us online at www.gradus.com where you can...

### Find your nearest Gradus distributor:

Download a copy of the latest Gradus Distributor List from our website to find out where your nearest distributor is located.



### Order product samples:

Here you can select and save an unlimited number of Gradus products onto your own personal design board before ordering free samples for any products of interest.



#### **Discover our Gradus Grip flexible adhesive:**

Now featuring an upgraded formula, Gradus Grip is a rapid curing flexible adhesive suitable for bonding the majority of Gradus floor trims to most solid surfaces within internal environments.



ULTRA STRONG BOND FOR MOST SURFACES\*

SAVE TIME & MONEY

GRADUS 10 YEAR WARRANTY\*

NO MORE SCREWS

\*Further information can be found at www.gradus.com

### View the full suite of Gradus product categories and download brochures:











# Don't forget to check us out on Social Media:

- Follow us on twitter @Gradus\_World
- in Keep up to date with us on LinkedIn gradusworld
- P Create your own boards and design ideas on Pintetest gradusworld
- •• View some of our installation photography on Flickr gradusimagelibrary

# **GRADUS**

Gradus Accessories Park Green Macclesfield Cheshire SK11 7LZ UK Tel: 01625 428922

For enquiries outside the UK and Eire contact Gradus International on +44 (0)1625 613780

call: 01625 428922 www.gradus.com









All designs, images and illustrations contained within this catalogue remain the copyright of Gradus Ltd.© All trademarks, product names and codes detailed within this catalogue are the property of Gradus Ltd.